

THE VINTAGE SPORTS-CAR CLUB

FORMULA VINTAGE FESTIVAL

Sunday 24th June 2018

COMPETITORS INSTRUCTIONS





FORMULA VINTAGE FESTIVAL - DONINGTON PARK







COMPETITORS INSTRUCTIONS

AMENDMENTS AND ADDITIONS TO THE GENERAL AND SUPPLEMENTARY REGULATIONS 1.

11 A full list of Officials, including Driving Standards Observers, will be posted on the Official Notice Board in Race Admin prior to practice commencing.

SR4 Amendments to Event Timetable

Signing on and Scrutineering from 1500hrs – 1800hrs to 1930hrs – 2030hrs

Drivers Briefing from 1815hrs to 2030hrs

SR5 The Race Schedule will now be as follows

Race	Description	Length
Race 1	STD & MOD PRE-WAR SPORTS	15 minutes
Race 2	SCRATCH RACE FOR PRE-WAR & PRE-1961 RACING	15 minutes
Race 3	MORGAN THREE WHEELERS	15 minutes
Race 4	TRIPLE M REGISTER	15 minutes
Race 5	PRE-WAR HANDICAP	4 laps
Race 6	VINTAGE & PVT RACING	15 minutes
Race 7	STD & MOD HANDICAP RACE	4 laps
Race 8	FISCAR / CMMC / 1950s SPORTS RACING	30 minutes
Race 9	PRE-WAR HANDICAP	4 laps
Race 10	SPECIAL PRE-WAR SPORTS	15 minutes

Race 8 will include a mandatory Pit Stop for all competitors

- a) During the 30-minute race the pit lane will be open for the compulsory pit stop between 5 minutes and 25 minutes from the start of the race.
- b) Failure to comply with the pit open window period a competitor will be penalised by being demoted 5 places on the race result sheet.
- c) Competitors entering the Pit Lane for the Pit Stop must have seatbelts fully secured until the car has come to a complete halt.
- d) Competitors who are driving on their own can remain in the car but must remain stationary for 45 seconds.
- e) Competitors who are sharing a car must ensure that the seatbelts, if fitted, of the second driver are fully secured and the car must be stationary for a total time of 45seconds before leaving.
- f) Engines do not have to be switched off if there is no driver change. .
- g) Failure to comply with the Pit Stop Regulations will result in penalties being applied of 5 places on the race result sheet for each infringement unless a particular infringement has a specified penalty in these regulations. (see b and j).
- h) Judges of fact will be appointed to ensure compliance
- i) No refuelling in the pits is allowed.
- i) In the event of a safety car being employed in accordance with MSA Regulations the pit lane exit will be closed until the train behind the safety car has passed.

SR9 MSA Steward Steve Burns

> VSCC Club Stewards David Nursey, John Gill

Senior Clerk of the Course John Felix Chief Scrutineer Stuart Baxter Chief Timekeeper Anthony Smith Andrew Tarring Deputy Secretary of the Meeting John Millham Chief Handicapper Competitor Safety Advisor Tony Stephens Chief Medical Officer tba

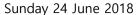
2. VENUE ENTRY PROCEDURES

Thank you for entering Donington Park Race Meeting. You will find enclosed the event timetable, entry lists, safety guidance notes and paddock plan. If you have received these instructions by email, your entry tickets have been emailed to you separately directly by MSV. Those with no registered email with the Club, please find your entry tickets enclosed.

- Please note that only one modern car and no trailers are allowed into the main paddock, you will need to park your support vehicle in Paddock 2 shown on the 21 enclosed paddock plan.
- Should you require additional tickets, these can be purchased on the gate or from 01608 644999. Please purchase your tickets in advance, as this is the only way 2.3 the Club receives any additional funds. If you pay on the gate the Circuit receives all the money!



FORMULA VINTAGE FESTIVAL - DONINGTON PARK



MSA Permit Numbers –104874 (National B) and 104875 (Clubmans)



COMPETITORS INSTRUCTIONS

EVENT TIMETABLE 3.

Saturday 23rd June 2018 1930hrs – 2030hrs Signing On and Scrutineering Drivers Briefing 2030hrs

Sunday 24th June 2018 0745hrs – 0945hrs

Signing On and Scrutineering

0815hrs - 1000hrs Drivers Briefings (as per schedule in Practice Matrix)

Engines can be started Practice Sessions 0900hrs 0910hrs - 1222hrs

1225hrs Lunchtime Parade & Grid Walk

1222hrs - 1300hrs Lunchtime

1300hrs

Race 1 – Standard & Modified Pre-war Sports Cars Race 2 – Scratch Race for Pre-war All-comers and Pre-1961 Racing Cars 1330hrs

1400hrs 1430hrs

Race 2 – Scratch Race for Pre-War All-comers and Pre-1961 Racing
Race 3 – Morgan Three Wheelers
Race 4 – MMM Register
Race 5 – Pre-war Handicap Race
Race 6 – Vintage & PVT Racing Cars
Race 7 – Standard & Modified Pre-war Sports Cars Handicap Race 1500hrs 1530hrs

1600hrs

Race 8 – FISCAR / CMMC / 1950s Sports Racing Cars
Race 9 – Pre-war Handicap Race 1630hrs

1715hrs Race 10 – Special Pre-war Sports Cars 1745hrs

- 31 All timings are approximate; competitors should listen out for announcements over the paddock PA system.
- 32 Further briefings may be called by the Clerk of the Course.
- 3.3 In the event of a race being stopped by a red flag the organisers reserve the right to restart the race at the end of the programme time permitting.

NON STARTS 4.

4.1 If you are unable to start, please contact the Secretary of the Meeting on 01608 644777 ext 4 up to 1300hrs on Friday 22nd June, or on 07734 030999 thereafter

5. RESERVES

5 1 There are no reserves for this meeting

6. CHANGE OF DRIVER OR CAR

- Entries cannot be transferred to alternative races. 6.1
- 6.2 Any person wishing to change a driver or car must visit the Secretary of the Meeting, located in Race Control, and request this in writing.
- 6.3 Changes of driver or car will result in a 'new entry' being created, which will mean that any reserves will be given priority.
- 64 For handicap races, changes of car will not be entertained and changes of driver only at the discretion of the Chief Handicapper.

7. **PADDOCK**

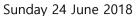
- Please ensure you park as detailed on the enclosed map. 71
- 7.2 No Paddock Passes have been issued for this event
- 7.3 Please ensure that you park sensibly in the paddock as space is very limited.
- 7.4 Trailers must be parked in the trailer park in Paddock 2.
- 75 Fuel will be available from the circuit. The fuel station is unmanned and payment is by card 24 hours a day.
- 75 Motorhomes, transporters and modern cars must be parked in Paddock 2 where possible, as they can spoil the period atmosphere within the paddock.
- 7.6 There is a 10 mph speed limit in force in the paddock at all times.
- 77 Please note that competitors and entrants can be penalised for not complying with these parking arrangements.
- 7.8 Garage 39 is the newly opened diner in the paddock, serving hot and cold food all day, as well as the VSCC Drivers Club and Members Lounge in the Media Suite within the Race Control Building.
- 79 The Formula Vintage Paddock Management Policy will be in force at this meeting. (See separate document)
- 710 Garages are available to book please email gemma.price@vscc.co.uk

8. SIGNING-ON PROCEDURE

- Signing On takes place in a Conference Room accessed through the Garage 39 Diner. 81
- 8.2.1 Arrive at signing-on, in accordance with the timetable enclosed in the Entry List Booklet.
- 8.2.2 Present your race licence.
- 823 Collect your scrutineering chit, drivers briefing chit, pit wrist bands and small sticky number.
- 824 If required, race numbers will be available at £3 per set.
- 8.2.5 Proceed to collect your Transponder. You will need to surrender your Competition Licence at this point for collection when your Transponder is returned.
- 8.2.6 If you are depositing your Upgrade Card for signature, please deposit this when you collect your Transponder. Please ensure that your Upgrade Card is completed with your personal details and a photograph is attached to the Upgrade Card – the Clerk of the Course will not sign incomplete cards.
- 8.2.7 Fit and secure your race number and Transponder to your car.
- 8.2.8 Proceed to the scrutineering bay to complete Scrutineering.



FORMULA VINTAGE FESTIVAL – DONINGTON PARK







COMPETITORS INSTRUCTIONS

9. SCRUTINEERING

9.1.3

- 9.1 The scrutineers will be checking: -
- 9.1.2 The usual safety and eligibility items
 - Competition numbers are easily visible from a distance, secured to the side of the car, in a contrasting colour to the colour of the cars bodywork and comply with MSA size requirements. Legible Competition numbers are essential for the marshals to run our race and speed meeting. Please help our volunteers do the best job they can by making your competition numbers easy to read when you are travelling at high speed. Remember numbers that are easy to read on a stationary car in a sunny paddock may not look the same on track moving at 80mph with rain blowing into your face!

1. Competition Numbers

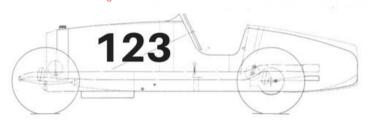
- a. Must be displayed on both sides of each competition car in a clearly visible manner. (the top of the bonnet is not the side of the car)
- b. Must be in a clearly contrasting colour to the paint work of the vehicle. E.G. black numbers on a white car.
- c. Must meet MSA Yearbook requirements (J4.1) in terms of size and font. They must be a minimum of 23cm in height, with a stroke width of a minimum of 3.8cm.

2. Headlight Competition Numbers

- a. Will be provided by the Organiser at no cost to the competitor
- b. Must be displayed on the front of the car and easily visible.

3. Failure to comply with these regulations may result in you

- a. failing scrutineering
- b. failing to record a time at a Speed event
- c. being black flagged or disqualified from a race meeting



- 9.1.4 The small sticky number provided at Signing On is affixed to the front of the car.
- 9.1.5 All non-pump fuel cars are displaying a 3" day-glo orange disk immediately above the cars competition numbers.
- 9.1.6.1 All cars using methanol are required to run an additive which make the fuel burn with a coloured scented flame.
- 9.1.6 Novice drivers are displaying a yellow and black 'novice' cross.
- 9.1.6.1 Shared cars have (both) competition numbers affixed (i.e. car 91 and car 191) and have suitable means for blanking out the additional number(s) when required.
- 9.1.7 Driver's helmets and safety clothing must be presented to the Scrutineer, for both drivers of the vehicle if the car is being double driven.
- 9.1.8 Secure mounting of any Onboard Camera Systems,
- 9.2 Should any car be judged not to fulfill entry requirements, the organisers have the right to move the car into an 'Invited Class' not eligible for any awards.
- 9.3 All Cars will be checked for fluid leaks by the scrutineering team and if deemed excessive or dangerous the offending car and driver will be reported to the Clerk of the Course who may choose to exclude the entry from the meeting. Competitors should have a catch tank for coolant fitted of a minimum of 1 litre capacity.
- 9.4 Noise Testing will take place as part of the Scrutineering Process.
- 9.4.1 Cars will be noise tested at this event in accordance with the details in the Entry List booklet. It should be noted the whole of this meeting is silenced.
- 9.5 Drive-by noise levels may also be monitored; any car deemed to have unacceptable noise levels may be black flagged.

10. DRIVERS BRIEFINGS

- 10.1 Drivers Briefings are mandatory to attend. Failure to do so may result in you not being allowed onto the circuit for Practice or Racing.
- 10.2 You will need to hand in your Drivers Briefing Chit when you attend, or, if you have lost this sign in next to your name on the register. You will then be issued with a wristband.
- 10.3 Your wristband must be worn before you LEAVE the briefing and worn for the duration of the event.

11. FITMENT OF TRANSPONDERS

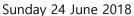
- 11.1 Each competitor will be issued with a Transponder at Signing On, unless you have your own permanent Transponder as indicated on your entry form.
- 11.2 This must be mounted to your car in a location where it can transmit an uninterrupted signal vertically downwards to the track.
- 11.3 Failing to record a suitable practice time due to poor or non-fitment, may result in you starting from the back of the grid.
- 11.4 Transponder Brackets are available for purchase at a cost of £6.00.

12. FITMENT OF ONBOARD CAMERAS

- 12.1 Competitors must make themselves familiar with MSA J5.21.
- 12.2 Should you wish to run an Onboard Camera, this must be securely mounted and ready for inspection at Scrutineering.
- 12.3 Once this inspection has been passed the Scrutineers will issue a 'Passed Onboard Camera Inspection' sticker.
- 12.4 This sticker will be inspected in the Assembly Area before you are permitted onto the circuit.



FORMULA VINTAGE FESTIVAL – DONINGTON PARK







COMPETITORS INSTRUCTIONS

- 12.5 The presentation of a competing vehicle in Assembly with a Onboard Camera fitted, but failing to display a Camera Inspection sticker may result in you not being allowed onto the circuit and will result in you being reported to the Clerk of the Course.
- 12.6 Should you have footage you are happy for the VSCC to share through social media please email it to iris.jenkins@vscc.co.uk

13. PIT LANE DISIPLINE

- 13.1 Smoking is forbidden anywhere in the pit lane.
- 13.2 Each competitor will be issued with two wristbands for their support crew at Signing-on. These must be worn at all times NO WRISTBAND = NO ADMITTANCE.
- 13.3 At the end of each practice session and race, all cars must be cleared from the pit lane.
- 13.4 No car may rejoin the track after the chequered flag has been shown.
- 13.5 Whilst in the pit lane, through traffic should keep to the right, cars intending to visit the pits should stay central and stationary cars at a pit should be on the left.
- 13.6 All garage doors on the pit side must be kept shut at all times.

14. ASSEMBLY PROCEDURES

- 14.1 Ensure you arrive in the assembly area in a race-ready condition, with your car, a minimum of 15 minutes prior to the due start time of your race.
- 14.2 Follow the Marshals' instructions closely.
- 14.3 Only leave the area on instruction of the assembly Marshals.
- 14.4 Do not leave your car unattended once you are in this area.
- 14.5 Once your race is released to the grid:-
- 14.5.1 Leave assembly under Marshals' instructions,
- 14.5.2 Complete just over 1 lap and take formation on the grid in readiness for the start of your race.
- 14.6 In the event of a delay following a race due to recovery of competing cars, the following race's cars may be led to the grid behind a Safety Car during the recovery operation at the discretion of the Clerk of the Course; drivers will be briefed in the Assembly Area accordingly.

15. PRACTICE

- 15.1 Practice sessions will be of 15 or 30 minutes starting from 0900hrs.
- 15.2 Each driver is required to complete a minimum of three laps in each car entered in order to be allowed to race.
- 15.3 Paddock announcements will be made should any changes to the schedule take place.
- 15.4 Ensure that your car carries the correct transponder and competition number if you are sharing a car.
- 15.5 Changes in your allocated session can only be sanctioned by the Clerk of the Course in writing as sessions are very full this may not always be possible.
- 15.6 Scratch race grid positions will be allocated based on practice times.
- 15.7 On completion of the session, the chequered flag will be shown;
- 15.7.1 Slow down and complete 95% of a lap and return to the paddock, via the pit lane and scrutineering bay following the Marshal's instructions.
- 15.8 Practice times and grid positions will be available from Race Admin as soon as possible following the end of each session.
- 15.9 Times for competitors taking part in Unofficial Practice will not count for grid positions. Every competitor is required to practice within their allocated Practice Session.

16. RACE STARTS

- 16.1 Leave assembly in grid order and complete just over 1 lap. Maintain grid order, no overtaking.
- 16.2 All Scratch Races will be started by lights.
- 16.3 Once all cars are in position on the grid, the 5 second board will be shown; and the lights will come on and racing starts once the lights extinguish.
- Any car unable to leave on time or arriving late in the assembly area may be permitted to start from the pit lane, only once the race has started.
- 16.5 Cars stopping on the grid in the wrong location may be given a jump start penalty.
- Once on the grid, if you are unable to start, you must immediately raise your arm vertically so as to advise other drivers that you are in technical difficulties, yellow flags will then be deployed.

17. HANDICAP RACE

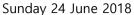
- 17.1 Handicap times are included in these instructions on the entry list pages.
- 17.2 These times may be changed following the practice sessions.
- 17.3 In the assembly area, each driver will be given a sticker with a number which corresponds to their batch.
- On the instructions of the Marshals, the cars will leave the assembly area and complete just over one lap and form up on the grid. Maintain grid order, no overtaking.
- 17.5 Batch 1 will start at the drop of the National Flag.
- 17.6 As these cars leave the grid, the starting official will then hold aloft the sign for starting Batch 2.
- 17.7 This batch will start at the next drop of the National Flag then Batch 3, 4, 5 and so on, until all cars have left the grid.
- 17.8 The batch signs are a white number on a red background.

18. RACE FINISH

- 18.1 The Chequered Flag will be shown to the race leader once the race time has been completed.
- 18.2 Once you have been shown the chequered flag you must drive around the circuit at reduced speed, without overtaking, and return to the paddock via the pit lane and scrutineering bay.
- Please acknowledge the Marshals during your slowing down lap if it is safe to do so, making sure you remain wearing all of your safety equipment until you are parked back in the Paddock.



FORMULA VINTAGE FESTIVAL – DONINGTON PARK



MSA Permit Numbers –104874 (National B) and 104875 (Clubmans)

COMPETITORS INSTRUCTIONS



19.1 All competition cars may be subject to post race scrutineering and may be held under Parc Ferme conditions until released by the Chief Scrutineer, even if this is at their paddock location.

20 AWARDS AND PRESENTATIONS

- 20.1 Winners of certain races and/or trophies will be presented with awards. We would like to thank Louis Latour for sponsoring these awards.
- 20.2 After taking the chequered flag, the relevant cars in these races will be instructed to park next to the petrol station and Donington Display Cars,
 - Please do not obstruct the flow of cars leaving and entering the pit lane.



21. CONDUCT

19

20.3

- 21.1 During the course of the meeting, Officials will be monitoring all reports received in relation to competitor's personal conduct and adverse behaviour.
- 21.2 Should any individual be included in two or more reports during one race season, a written warning will be issued and their behaviour will be closely monitored for the remainder of the season.
- 21.3 Any subsequent reports could result in a refusal of further race entries.
- 21.4 Competitors are also reminded that the consumption of alcohol and drugs are not permitted and may result in exclusion as per the MSA regulations.
- 21.5 Competitors are not permitted to sell any merchandise without the prior written permission of the circuit.
- 21.6 Competitors are reminded of the Race Code of Conduct, which will be in force throughout this meeting. (See separate document)
- 21.7 We have recently received a number of reports of competitors being abusive towards marshals. We strongly encourage all competitors to refrain from this type of behaviour. Abuse will not be tolerated and any such action may result in you being referred to the Clerk of the Course.

22. ALCOHOL BREATHALYSER TEST

Competitors are reminded Alcohol Breath Testing will be taking place at this event in accordance with GR14.

23. HEALTH AND SAFETY

- 23.1 The Health and Safety Guidance Notes from the circuit will be displayed on the official notice board.
- Any car which is having its transmission warmed by driving the wheels in the paddock area should have guards around them and with a competent person seated in the driving seat (K14.2). Stationary wheels should be firmly chocked.
- 23.2 Tow starting of cars is only permitted in the designated area of Paddock 3 as shown on the enclosed paddock plan.
- 23.3 A 10 mph speed limit is in force on the whole of the site (excluding the track)
- 23.4 Scooters are only permitted to be driven by a person holding the appropriate driving licence.
- 23.5 Any other type of vehicle, i.e. mini motos, are not permitted.
- 23.6 In the event of a serious incident Dave Salmon, VSCC CEO, is nominated as spokesperson for the Club. Competitors, Marshals and Officials should not make any statement or comment to the press and refer all enquiries to Dave Salmon directly, who is contactable via Race Admin.

25. LIVE TIMING AND RESULTS

We are delighted to confirm that VSCC will provide Live Results for this event in 2018. Competitors, Spectators, friends and family are invited to visit the below website, where live results for each Practice and Race will be published live by our time keepers. This website is accessible from PCs, Tablets and Mobiles.

www.theresultslive.co.uk/vintage-sports-car-club

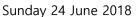
26. COMPETITOR SAFETY ADVISOR

Tony Stephens has been nominated as Competitor Safety Advisor for this event and will be based within the Paddock and Race Admin building. A CSA is intended as an informal point of contact for competitors so that they may raise issues including poor driving standards, the medical fitness of other competitors and the mechanical fitness of any cars.





FORMULA VINTAGE FESTIVAL – DONINGTON PARK





COMPETITORS INSTRUCTIONS



• FLAG SIGNALS •

	Steady: Another competitor is close Waved: Another competitor is trying to pass
	Service vehicle or very slow car on circuit
	Single Waved: Danger ahead, no overtaking, slow down Double Waved: Great danger ahead, no overtaking, slow down, be prepared to stop
Ш	Slippery surface ahead
	Proceed, hazard indicated has cleared
	Stop racing, proceed slowly to pits or start line as instructed by marshals
	Displayed with white number: warning of mechanical failure which might not be obvious to driver, call into pit immediately
	Displayed with white number: warning to driver that his behaviour (i.e corner cutting) is suspect and he may be black flagged
	Displayed with white number: Driver must call in immediately and report to the Clerk of the Course
***	End of the race